

EN 15804 VERIFIED









AkzoNobel Christian Neefestraat 2 1077 WW Amsterdam The Netherlands

https://www.akzonobel.com/



# PRODUCT

Sikkens Interior Waterbased Wallpaint Primers



#### **DECLARED UNIT/FUNCTIONAL UNIT**

All impacts are calculated using the declared unit "decoration of 1 m<sup>2</sup> of surface"

# **DESCRIPTION OF PRODUCT**

This EPD covers a range of high-quality water-borne wall primers for interior use from Sikkens

**VISUAL PRODUCT** 



MRPI® REGISTRATION 1.1.00198.2021

**DATE OF ISSUE** 31-03-2021

**EXPIRY DATE** 31-03-2026



### MORE INFORMATION www.sikkens.com

# **SCOPE OF DECLARATION**

This MRPI®-EPD certificate is verified by **ing. Kamiel Jansen, Primum.** The LCA study has been done by **Joanna Zhuravlova, Ecomatters.** 

The certificate is based on an LCA-dossier according to ISO14025 and EN15804+A1. It is verified according to the 'MRPI®-EPD verification protocol November 2020.v4.0'. EPDs of construction products may not be comparable if they do not comply with EN15804+A1. Declaration of SVHC that are listed on the 'Candidate List of Substances of Very High Concern for authorisation' when content exceeds the limits for registration with ECHA.



# PROGRAM OPERATOR

Stichting MRPI® Kingsfordweg 151 1043GR Amsterdam

ir. J-P den Hollander, Managing director MRPI® [a] PCR

	DEMONSTRATION OF VERIFICATION
	CEN standard EN15804 serves as the core PCR[a]
	Independent verification of the declaration and data,
	according to EN ISO 14025:2010:
	internal: external: X
	Third party verifier:
	Kamiel Jansen, Primum
l r	al PCR = Product Category Rules





# DETAILED PRODUCT DESCRIPTION

This EPD is representative for the 6 product paints belonging to the Sikkens Interior Waterbased Wallpaint Primers, as described below.

#### Product Information

This EPD covers a range of high-quality water-borne wall primers for interior use from Sikkens. The interior wall paint primers for the European market are designed to meet variable requirements of professional painters concerning sealing, adhesion, coverage and environmental sustainability. This EPD is representing environmental impacts of an average water-borne wall primer from Sikkens based on production data. The EPD is representing environmental impacts of the following products:

Waterborne latex emulsions for walls and ceilings for interior use. The paint for a long lasting beautiful interior finish with a perfect even appearance and a scrub resistant film which does not show burnishing effects.

#### Alpha BL Grond

For unprimed interior wall surfaces, water-based primer with excellent insulating properties.

#### **Alphacryl Primer**

For interior and exterior walls, water based opaque adhesion primer.

#### **Alphatex Primer SF**

For aesthetically demanding results, the perfect base for a long lasting perfect finish.

#### Alphacryl Pure Primer SF

For interior wall surfaces, waterbased solvent free primer with high opacity and adhesion.

#### **Alpha Aquafix**

For the pretreatment for porous and sandy walls.

#### Waterborne wall paint primer for interior and exterior use and easy application.

#### Impregnante Alphatex SF

Solvent-free, acrylic impregnating agent with high insulating power.



COMPONENT (> 1%)	[kg / %]
Pigment: Lightfast Pigments	Confidential
Binder: Acrylic Copolymer Dispersion	Confidential
Solvent: Water	Confidential

(\*) > 1% of total mass







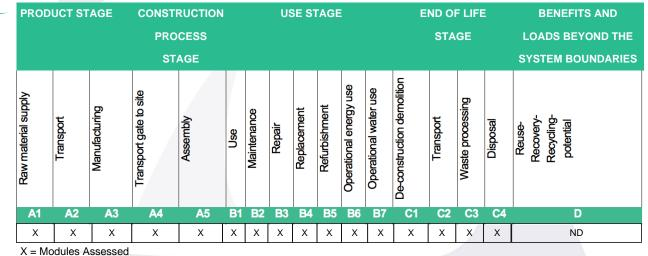
# SCOPE AND TYPE

The type of this EPD is Cradle-to-Gate with options. All major steps from the extraction of natural resources to the final disposal of the product are included in the environmental performance of the manufacturing phase, except those that are not relevant to the environmental performance of the product. This declaration does not imply an indicator result of zero. This EPD is representative for products produced in Machelen, Belgium, Castelletto, Italy and the application market is for European Union, Russia and the UK.

The software GaBi 10.0.0.71 Professional is used to perform the LCA. In the model the data used is sourced from the Ecoinvent 3.6 database and the Raw materials LCI database for the European Council of the Paint, Printing Ink and Artists' Colours Industry (CEPE).

The validity of this EPD is in correspondence with the specifications of the LCA project report.

All impacts associated with the upstream production of materials and energy are included in the system boundaries. Mining activities and controlled landfills are included in the product systems. Similarly, wastewater treatment activities are also considered within the technological systems. The emissions and resource extractions derived from these processes are considered elementary exchanges between the product systems and the environment.

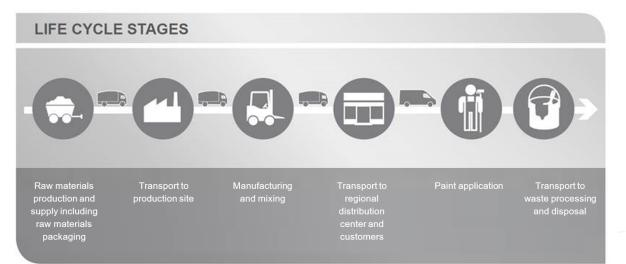


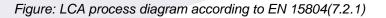
ND = Not Declared











### REPRESENTATIVENESS

The representative product consists of a weighted average based on annual production volumes of the formulation and characteristics (i.e. packaging format, logistics, waste) of the 6 products within the Sikkens Interior Waterbased Wallpaint Primers.

This EPD is representative for products produced in Machelen, Belgium, Castelletto, Italy and sold in European Union, Russia and the UK.

Density (kg/l) = 1.220; Coverage (kg/m<sup>2</sup>) = 0.110; Number of Layers = 1 or 2; Total product used (kg/m<sup>2</sup>) = 0.137.

A sensitivity analysis is performed to assess the representativeness of the representative product. The environmental impact results for one of the individual Sikkens Interior Waterbased Wallpaint Primers products have maximum positive difference of 284%, when compared with the representative product, in the Photochemical Ozone Creation Potential impact category.







	ENVIRON	IMEN	TAL	MPA	СТ ре	er fun	ction	al un	it or o	decla	red u	nit (iı	ndica	tors /	41)			
	UNIT	A1	A2	A3	A1-A3	A4	A5	B1	B2	В3	B4	В5	B6	B7	C1	C2	C3	C4
ADPE	kg Sb eq.	1.24 E-6	5.24 E-8	1.76 E-7	1.47 E-6	3.14 E-7	3.94 E-8	0.00	0.00	0.00	0.00	0.00	0.00	0.00	0.00	2.14 E-8	0.00	9.21 E-9
ADPF	MJ	5.65 E+0	4.74 E-2	1.22 E+0	6.91 E+0	2.03 E-1	3.26 E-2	0.00	0.00	0.00	0.00	0.00	0.00	0.00	0.00	1.92 E-2	0.00	2.12 E-2
GWP	kg CO2 eq.	2.55 E-1	3.05 E-3	5.22 E-2	3.11 E-1	1.33 E-2	1.46 E-1	0.00	0.00	0.00	0.00	0.00	0.00	0.00	0.00	1.23 E-3	0.00	4.01 E-2
ODP	kg CFC 11 eq.	3.45 E-8	5.60 E-10	4.30 E-10	3.55 E-8	2.38 E-9	3.39 E-10	0.00	0.00	0.00	0.00	0.00	0.00	0.00	0.00	2.34 E-10	0.00	2.41 E-10
POCP	kg ethene eq.	6.08 E-4	1.27 E-6	2.35 E-5	6.33 E-4	5.24 E-6	1.61 E-3	0.00	0.00	0.00	0.00	0.00	0.00	0.00	0.00	5.17 E-7	0.00	7.00 E-7
AP	kg SO2 eq.	3.03 E-3	1.22 E-5	1.92 E-4	3.23 E-3	5.32 E-5	2.07 E-5	0.00	0.00	0.00	0.00	0.00	0.00	0.00	0.00	4.84 E-6	0.00	7.13 E-6
EP	kg (PO4)3- eq.	9.65 E-4	3.66 E-6	3.23 E-5	1.00 E-3	1.60 E-5	3.23 E-3	0.00	0.00	0.00	0.00	0.00	0.00	0.00	0.00	1.44 E-6	0.00	7.48 E-6

ADPE = Abiotic Depletion Potential for non-fossil resources

ADPF = Abiotic Depletion Potential for fossil resources

GWP = Global Warming Potential

ODP = Depletion potential of the stratospheric ozone layer

POCP = Formation potential of tropospheric ozone photochemical oxidants

AP = Acidification Potential of land and water

EP = Eutrophication Potential

ND = Not Declared







#### RESOURCE USE per functional unit or declared unit (A1 / A2)

	UNIT	A1	A2	A3	A1-A3	A4	A5	B1	B2	В3	В4	В5	B6	B7	C1	C2	C3	C4
PERE	MJ	1.75 E-1	5.11 E-4	4.34 E-2	2.19 E-1	2.23 E-3	4.65 E-4	0.00	0.00	0.00	0.00	0.00	0.00	0.00	0.00	2.45 E-4	0.00	2.39 E-4
PERM	MJ	9.08 E-5	2.99 E-10	4.78 E-3	4.87 E-3	1.59 E-9	2.60 E-10	0.00	0.00	0.00	0.00	0.00	0.00	0.00	0.00	1.23 E-10	0.00	4.16 E-10
PERT	MJ	1.75 E-1	5.11 E-4	4.81 E-2	2.24 E-1	2.23 E-3	4.65 E-4	0.00	0.00	0.00	0.00	0.00	0.00	0.00	0.00	2.45 E-4	0.00	2.39 E-4
PENRE	MJ	5.92 E+0	4.81 E-2	1.30 E+0	7.26 E+0	2.05 E-1	3.31 E-2	0.00	0.00	0.00	0.00	0.00	0.00	0.00	0.00	1.95 E-2	0.00	2.15 E-2
PENRM	MJ	1.11 E-6	0.00	5.56 E-8	1.17 E-6	0.00	0.00	0.00	0.00	0.00	0.00	0.00	0.00	0.00	0.00	0.00	0.00	0.00
PENRT	MJ	5.92 E+0	4.81 E-2	1.30 E+0	7.26 E+0	2.05 E-1	3.31 E-2	0.00	0.00	0.00	0.00	0.00	0.00	0.00	0.00	1.95 E-2	0.00	2.15 E-2
SM	kg	0.00	0.00	0.00	0.00	0.00	0.00	0.00	0.00	0.00	0.00	0.00	0.00	0.00	0.00	0.00	0.00	0.00
RSF	MJ	0.00	0.00	0.00	0.00	0.00	0.00	0.00	0.00	0.00	0.00	0.00	0.00	0.00	0.00	0.00	0.00	0.00
NRSF	MJ	0.00	0.00	0.00	0.00	0.00	0.00	0.00	0.00	0.00	0.00	0.00	0.00	0.00	0.00	0.00	0.00	0.00
FW	m3	1.27 E-1	5.77 E-6	4.71 E-4	1.27 E-1	2.31 E-5	1.11 E-5	0.00	0.00	0.00	0.00	0.00	0.00	0.00	0.00	2.21 E-6	0.00	2.21 E-5

PERE = Use of renewable energy excluding renewable primary energy resources

PERM = Use of renewable energy resources used as raw materials

PERT = Total use of renewable primary energy resources

PENRE = Use of non-renewable primary energy resources excluding non-renewable energy resources used as raw materials

PENRM = Use of non-renewable primary energy resources used as raw materials

PENRT = Total use of non-renewable primary energy resources

SM = Use of secondary materials

 $\mathsf{RSF} = \mathsf{Use} \text{ of renewable secondary fuels}$ 

NRSF = Use of non renewable secondary fuels

FW = Use of net fresh water

ND = Not Declared

# OUTPUT FLOWS AND WASTE CATEGORIES per functional unit or declared unit (A1 / A2)

	UNIT	A1	A2	A3	A1-A3	A4	A5	B1	B2	В3	B4	В5	B6	В7	C1	C2	C3	C4
HWD	kg	0.00	0.00	4.70 E-4	4.70 E-4	0.00	0.00	0.00	0.00	0.00	0.00	0.00	0.00	0.00	0.00	0.00	0.00	0.00
NHWD	kg	0.00	0.00	3.12 E-4	3.12 E-4	0.00	1.08 E-1	0.00	0.00	0.00	0.00	0.00	0.00	0.00	0.00	0.00	0.00	1.38 E-1
RWD	kg	0.00	0.00	0.00	0.00	0.00	0.00	0.00	0.00	0.00	0.00	0.00	0.00	0.00	0.00	0.00	0.00	0.00
CRU	kg	0.00	0.00	0.00	0.00	0.00	0.00	0.00	0.00	0.00	0.00	0.00	0.00	0.00	0.00	0.00	0.00	0.00
MFR	kg	0.00	0.00	0.00	0.00	0.00	0.00	0.00	0.00	0.00	0.00	0.00	0.00	0.00	0.00	0.00	0.00	0.00
MER	kg	0.00	0.00	0.00	0.00	0.00	0.00	0.00	0.00	0.00	0.00	0.00	0.00	0.00	0.00	0.00	0.00	0.00
EEE	MJ	0.00	0.00	0.00	0.00	0.00	0.00	0.00	0.00	0.00	0.00	0.00	0.00	0.00	0.00	0.00	0.00	0.00
ETE	MJ	0.00	0.00	0.00	0.00	0.00	0.00	0.00	0.00	0.00	0.00	0.00	0.00	0.00	0.00	0.00	0.00	0.00

NHWD = Non Hazardous Waste Disposed

MER = Materials for energy recovery

ETE = Exported Thermal Energy

CRU = Components for reuse

HWD = Hazardous Waste Disposed

RWD = Radioactive Waste Disposed

MFR = Materials for recycling

EEE = Exported Electrical Energy

ND = Not Declared

P7/11







# **CALCULATION RULES**

*Cut off criteria* The cut-off is not considered in any of the life cycle stages.

In the electricity for paint manufacturing process, transmission and transformation losses were not accounted for in case of renewable energy sources (wind energy). The reason for that exclusion is the fact that transformation and transmission losses account together for less than 1% of the energy input and it is not expected to influence the results significantly.

#### Data quality and data collection period

Specific data was collected from AkzoNobel though a questionnaire, including inquiries about paint characteristics, production information and end-of-life. The data collection period for specific data was the year 2019.

Transport data (for raw materials, paint and packaging materials), packaging materials use and packaging material end of life scenarios were covered with data generic values as described in the Product Environmental Footprint Category Rules - Decorative Paints document version 1.0 published by CEPE and reviewed in April 2018. Further data gaps (i.e. end-of-life transport data) were covered with data from internal AkzoNobel LCA studies concerning the same type of products (paints and coatings). Generic data (i.e. upstream acquisition and production of raw materials, energy generation, transport, waste treatment processes) was selected from Ecoinvent 3.6 database. In the case of missing data, a relevant proxy was searched and adjusted to the corresponding unit process.

#### Allocation procedure

To allocate the emissions and inputs to the manufactured products, the decision-hierarchy in ISO 14044 is used (ISO 2006). It is not possible to sub-divide the site data into a more detailed level or find physical causalities between inputs and outputs, thus allocation is done based on mass, considering the annual production of paint product for each site. The paint production is basically a process of mixing ingredients and, therefore, the environmental impact is fairly to be related to the mass of the products.

#### SCENARIOS AND ADDITIONAL TECHNICAL INFORMATION

#### A1. Raw materials supply

This module considers the extraction and processing of all raw materials and energy which occur upstream to the Sikkens Interior Waterbased Wallpaint Primers manufacturing process, as well as waste processing up to the end-of waste state.

#### A2. Transport of raw materials to manufacturer

This includes the transport distance of the raw materials to the manufacturing facility via road. Based on Product Environmental Footprint Category Rules - Decorative Paints the transport characteristics for this life cycle stage are the following:







Transport Type	Lorry, total weight >32 t
Distance (km)	460
Capacity	64%
Bulk density of transported products	1220 kg/m3

#### A3. Manufacturing

This module covers the manufacturing of the Sikkens Interior Waterbased Wallpaint Primers and includes all processes linked to production such as storing, mixing, packing and internal transportation. Use of electricity, fuels and auxiliary materials in paint production is taken into account as well.

Data regarding paint production was provided by AkzoNobel for the manufacturing sites where the Sikkens Interior Waterbased Wallpaint Primers paints are produced. Primary data and site-specific data were retrieved. For electricity sources Ecoinvent 3.6 datasets were used. For upstream (raw material processes) and downstream processes (application, use, and waste processing) generic data is used when no specific data was obtained. The transportation distances and transportation modes for raw materials, paint packaging and transportation to customer were taken from Product Environmental Footprint Category Rules - Decorative Paints.

The manufacture of production equipment and infrastructure is not included in the system boundary.

#### A4. Transport to Regional Distribution Centre and customer

All paint containers are transported from the production facility into a distribution centre and then finally to the customer. Based on Product Environmental Footprint Category Rules - Decorative Paints the transport characteristics for this life cycle stage are the following:

Description	Transport from factory to RDC	Transport from RDC to
Description		customer
Transport Type	Lorry, total weight >32 t	Lorry, total weight >32 t
Distance (km)	350	370
Capacity	64%	64%
Bulk density of transported products	1220 kg/m3	1220 kg/m3

#### A5. Application and use

This module includes the environmental aspects and impacts associated with the application of the paint. It is assumed that no energy is required during the application of this paint. The use of paintbrushes and other appliances used during application are not included.

There are some raw materials added in the paint formulations which contain small amounts of solvents. The VOC emissions during application of paint are included in this module.

#### C2. Transport to incineration or landfill

This module includes one-way transportation distance of the demolition or sorting site to the dump site.







End-of-life transport type	Transport to waste processing
Vehicle type	Truck 34t-40t payload average fleet
Distance	100 km
Capacity utilisation	60%
Bulk density of transported products	1220 kg/m3

#### C3. Waste processing and C4. Disposal

The end of life stage is encompassed in these modules. It is assumed that paint is used as interior paint or exterior paint. In both cases, it is assumed that part of the paint is lost during application and the rest is applied.

The coating lost during application is assumed to be non-hazardous waste and disposed of in landfill (35%) and incinerated (65%). After its lifetime, it is assumed that part of the coatings end up in landfill (88%) and in incineration (12%) as non-hazardous waste. These assumptions are based on best knowledge of the end of life of coating from direct contact with AkzoNobel.

### ADDITIONAL INFORMATION ON ENVIRONMENTAL IMPACTS

The CML-IA methods do not have characterization factors for the "unspecified VOC" emission flow in the Global Warming Potential environmental impact category. However, VOCs are known to have influence in this category. In order to include the impacts of the VOCs and align with current practice of AkzoNobel, it was decided to calculate the VOC impact on Global Warming Potential separately. The Global Warming Potential impact category has been modified, adding a generic factor of 4.23 kgCO2-eq/kg VOC, which is in line with AkzoNobel characterisation factors for carbon reporting.

Description	UNIT	A1	A2	A3	TOTAL A1-A3	A4
Global Warming potential (GWP 100 years)	[kg CO2-Eq.].	2.55E-1	3.05E-3	5.22E-2	3.11E-1	1.33E-2
Global Warming potential (GWP 100 years) incl VOC char factor	[kg CO2-Eq.].	2.55E-1	3.05E-3	5.22E-2	3.11E-1	1.33E-2







# **DECLARATION OF SVHC**

Based on the recipe information obtained from the manufacturer, a few substances of very high concern for authorisation (in accordance with Article 59(10) of the REACH Regulation) where identified. All of the substances are present well below the communication and notification threshold of 0,1 % (w/w) as mandated in article 7 and 33 of the REACH regulation.

# REFERENCES

• EN 15804:2012+A1:2013 Sustainability of construction works. Environmental product declarations. Core rules for the product category of construction products, of 11/2013.

• ISO 14040/14044 on Life Cycle Assessments

• Product Environmental Footprint Category Rules - Decorative Paints version 1.0, 2018. Developed by the Technical Secretariat Decorative Paints of the European Council of the Paint, Printing Ink and Artists' Colours Industry.

• Coenen, J., Personal communication with Job Coenen, Business Development Manager Sustainability, AkzoNobel, 2021

AkzoNobel, Deco Paints LCA study, 2020

• Thinkstep GaBi Software-System and Database for Life Cycle Engineering. Copyright 1992-2018 ThinkStep AG.

• Raw materials LCI database for the European Council of the Paint, Printing Ink and Artists' Colours Industry (CEPE), version 3.0, IVL Swedish Environmental Research Institute, 2016

• Wernet, G., Bauer, C., Steubing, B., Reinhard, J., Moreno-Ruiz, E., and Weidema, B., 2016. The ecoinvent database version 3 (part I): overview and methodology. The International Journal of Life Cycle Assessment, [online] 21(9), pp.1218–1230. Available at: <a href="http://link.springer.com/10.1007/s11367-016-1087-8">http://link.springer.com/10.1007/s11367-016-1087-8</a> [Accessed 20-01-2021]



